#### REPUBLIQUE ALGERIENNE DEMOCRATIQUE ET POPULAIRE

الجمهورية الجزائرية الديمقراطية الشعبية

# MINISTRY OF HIGHER EDUCATION AND SCIENTIFIC RESEARCH

المدرسة العليا في العلوم التطبيقية École Supérieure en Sciences Appliquées وزارة التعليم العالي والبحث العلمي وزارة التعليم والبحث العلمي المدرسة العليا في العلوم التطبيقية

HIGHER SCHOOL IN APPLIED SCIENCES

#### Mémoire de fin d'étude

#### Pour l'obtention du diplôme de Master

Filière : Génie industriel

Spécialité : Management industriel et logistique

Présenté par : Ben Khaled Nabil

#### **Thème**

# Promoting Digital Marketing for Shoe Sales through the Creation of a Website.

Soutenu publiquement, le 03/07/2024, devant le jury composé de :

M. Fayssal BELOUFA	MCB	ESSA. Tlemcen	Président
M. Med BENNEKROUF	MCA	ESSA. Tlemcen	Encadrant
M. Fouad MALIKI	MCA	ESSA. Tlemcen	Encadrant
Mme. Amina OUHOUD	MCA	ESSA. Tlemcen	Examinatrice/CDE
M. Mohamed Amine CHERIER	MAB	ESSA. Tlemcen	Examinateur
M. Omar HAMZAOUI	ING	Invité 1	Partenaire SE

Année universitaire : 2023 /2024

# Acknowledgment:

First of all, I would like to thank God who gave me the strength and patience to complete this work; I would like to thank my supervisors Mr. Mohammed BENNEKROUF and Mr. Fouad MALIKI for their help and support during this period; I would also like to thank all the teachers and administrators of the Higher School of Applied Sciences - Tlemcen - for their help during the five years of our study programm;

Finally, I would like to thank everyone who participated, directly or indirectly, in the completion of this work; Thank you all.

## Dedication

I dedicate this modest work to my family: my dear parents, my sister, and my brothers for their encouragement and support during my years of study; To my dear friends; To my professors without exception for their efforts over these five years of study to ensure a solid education.



# Contents

	hapter 1:	10
D	rigital Marketing Fundamentals	10
	1. Digital Marketing	10
	2. Strategic Approaches of Digital Marketing:	10
	2.2 Inbound Marketing:	11
	3. Key Elements of Digital Marketing:	11
	3.1. Content Marketing:	11
	3.2. Search Engine Optimization (SEO):	11
	3.3. Social Media Marketing:	11
	3.4. Email Marketing:	11
	3.5. Ad Retargeting:	11
	3.6. Native Advertising:	12
	4. Digital Marketing Channels:	12
	4.1 Digital Marketing and B2B Businesses:	12
	4.2 Digital Marketing and B2C Businesses:	12
	4.3. Target Content Process:	12
	5. Implementing Digital Marketing Strategy:	17
	5.1. Definition:	17
	5.2. Build Buyer Personas:	17
	5.2.1 Tools to Create and track Buyer Personas:	17
	5.3. Identifying Goals:	18
	5.4. Evaluating Existing Channels and assets:	19
	5.5. Plan Campaigns:	19
	6.The Impact of digital Marketing on The Local Footwear Industry:	19
	6.1. Key Points of Impact:	20
	6.1.1. Shift Towards E-commerce:	20
	6.1.2. Market Segmentation:	20
	6.1.3. Sustainable Footwear Share:	20
	6.1.4. Sales Channels:	20
	6.2. Conclusion	20
	7.Business Model Canvas for wholesale logistics and Marketing Agency:	21
	7.1. Key Partners:	21

	7.2. Key Activities:	. 21
	7.3. Key Resources	. 21
	7.4. Value Propositions	. 21
	7.5. Customer Relationships	. 22
	7.6. Channels:	. 22
	7.7. Customer Segments	. 22
	7.8. Cost Structure	. 22
	9. Revenue Streams	. 23
Cor	nclusion:	. 23
Cha	pter 2:	. 25
We	b Site Development	. 25
Ir	ntroduction:	. 25
1	.The importance of the web site in a company:	. 26
	11 Professional Online Presence:	. 26
	1.2. Information Hub:	. 26
	1.3. Marketing and Branding:	. 26
	1.4. Customer Engagement and Interaction:	. 26
2	.Web Design:	. 27
2	.3. Web Site section Content Creation:	. 28
2	.1. User Interface (UI):	. 29
	2.2. User Experience (UX):	. 29
	2.3. Technologies and software's for web design:	. 29
3	.Web Development:	. 30
	3.1. Definition:	. 30
	3.2. Content Management System:	. 30
	3.3. Frontend development:	. 32
	3.4. Backend Development :	. 35
3	.4. Conclusion:	. 37
Cha	pter 3:	. 39
App	olication Case	. 39
Ir	ntroduction:	. 39
1	Sections Used:	. 39
	1.1. Navbar:	. 39
	1.2. Hero Section:	. 40
	1.3 Features Section:	41

1.7. Supplier Products:	44
Conclusion:	45
General Conclusion:	46
Bibliography:	47

# **Table of Figures:**

Figure 1 Wordpress logo	31
Figure 2- Joomla logo	31
Figure 3- Drupal logo	32
Figure 4- Tailwindcss logo	34
Figure 5-Flowbite logo	34
Figure 6- React logo	34
Figure 7- Django logo	36
Figure 8 Laravel logo	36
Figure 9- Rails logo	36
Figure 10- Express logo	37
Figure 11- Navbar section	40
Figure 12- Hero section	40
Figure 13- Hero section HTML and Tailwind code	40
Figure 14- Features section	41
Figure 15- Services section	42
Figure 16- Services section code	42
Figure 17- Product section	43
Figure 18- Footer section	43
Figure 19- Website products model	
Figure 20- Django admin	
Figure 21- Products Page	45

### General Introduction:

In today's digital age, having a strong online presence is crucial for any business aiming to remain competitive and successful. This graduation project focuses on developing a comprehensive website for a logistics, wholesale, and marketing company. The primary goal is to enhance the company's visibility in the digital world, effectively showcase its services, and facilitate the marketing of wholesale customers' products.

The project is divided into three chapters. Chapter One delves into the fundamentals of digital marketing and presents the Business Model Canvas (BMC) for the company. Understanding digital marketing is essential for leveraging online platforms to engage customers and drive growth, while the BMC provides a strategic framework to optimize the business model.

Chapter Two explores the web development process and the technologies used to build the website. This chapter covers the essential steps from planning and designing to developing and deploying the website, ensuring it meets the company's needs and industry standards.

Finally, Chapter Three showcases the completed website, demonstrating how the developed online platform helps the company stand out in the crowded digital landscape. This chapter highlights the website's features, its user-friendly design, and its effectiveness in marketing the company's services and products.

Through this project, the company aims to establish a robust digital presence, attract more customers, and streamline its operations, ultimately driving business growth and succes

# Chapter 1

Digital Marketing Fundamentals

### Chapter 1:

## Digital Marketing Fundamentals.

#### **Introduction:**

In this chapter, we delve into theoretical concepts of digital marketing and provide insights into its impact on the local industry market share, with a specific focus on Algeria.

The digital landscape in Algeria is experiencing robust growth across various sectors. In digital advertising, projections indicate substantial expansion with the market poised to reach US\$270.5 million by 2024, highlighting significant investments in digital channels. Banner advertising emerges as the dominant segment, expected to achieve a market volume of US\$102.9 million in the same year. Looking ahead to 2028, mobile platforms are projected to contribute 44% of total ad spending, underscoring the shift towards mobile-first strategies. Moreover, programmatic advertising is anticipated to drive 67% of digital ad revenue, reflecting the increasing automation and efficiency in ad buying processes. In parallel, Algeria's digital media market is set to experience rapid revenue growth, with forecasts reaching US\$583.20 million by 2024. Video games lead this expansion, forecasted to generate US\$328.30 million in revenue, driven by rising online consumption and a growing appetite for locally produced content, signaling a dynamic evolution in digital media consumption habits in the country. [1,2]

#### 1. Digital Marketing

Digital marketing is the practice of promoting and selling products or services using digital technologies and online channels. It involves leveraging the internet and electronic devices to reach consumers through platforms such as websites, social media, email, search engines, and mobile apps. The primary goal of digital marketing is to connect with potential and current customers in a targeted, measurable, and interactive way to drive engagement, conversions, and brand loyalty. It encompasses a range of strategies and techniques designed to create a cohesive and comprehensive approach to online marketing.

#### 2. Strategic Approaches of Digital Marketing:

#### 2.1. Outbound Marketing:

Outbound tactics aim to broadcast marketing messages to a broad audience in the online space, regardless of the audience's interest or willingness to receive them. This approach involves proactive efforts to reach potential customers through methods such as display ads, email campaigns, and pay-per-click (PPC) advertisements. The primary goal is to maximize visibility and exposure by delivering the marketing message to as many people as possible. While outbound marketing can be effective in creating brand awareness and generating leads, it often reaches audiences who may not have expressed direct interest in the product or service

being offered. This can result in a lower engagement rate compared to more targeted marketing strategies.

#### 2.2 Inbound Marketing:

Inbound marketing is a strategy focused on attracting potential customers by providing valuable content and experiences tailored to their interests and needs. Instead of pushing advertisements onto a broad audience, inbound marketing aims to draw customers in organically through engaging and informative content. This approach involves creating high-quality content such as blog posts, social media updates, videos, infographics, and eBooks that address the specific problems and interests of the target audience. Optimizing this content for search engines, sharing it on social media platforms, and nurturing leads through personalized email marketing are essential components of this strategy. Additionally, using data and analytics to measure the effectiveness of content and strategies allows for continuous improvement. The ultimate goal of inbound marketing is to build trust and credibility with potential customers, fostering long-term relationships that lead to customer loyalty and advocacy.

#### 3. Key Elements of Digital Marketing:

#### 3.1. Content Marketing:

Developing high-quality content such as blog posts, social media updates, videos, infographics, and eBooks that address the specific problems and interests of the target audience. This content is designed to answer questions and provide solutions, establishing the business as a trusted resource.

#### 3.2. Search Engine Optimization (SEO):

Optimizing this content to appear in search engine results, making it easier for potential customers to find. Effective SEO practices increase the visibility of content and attract more organic traffic to the website.

#### 3.3. Social Media Marketing:

Social media platforms like Twitter, Facebook, and LinkedIn provide avenues for individuals, organizations, news distributors, and businesses to connect with each other online. Users can follow one another's activities, participate in virtual discussions, and distribute content across these digital networks. This interaction fosters engagement, facilitates communication, and allows for the dissemination of information and ideas among diverse audiences.

#### 3.4. Email Marketing:

Email, as the preferred communication channel for many business professionals and widely used by the majority of internet users, represents a powerful tool for directly reaching members of your audience. Leveraging email allows you to establish direct communication pathways, deliver targeted messages, and maintain ongoing engagement with your audience in a personalized and effective manner.

#### 3.5. Ad Retargeting:

Traditional advertising is typically classified as an outbound tactic. However, digital marketing offers marketers the advantage of utilizing data to precisely target customers. With

retargeting technologies, for instance, you can deliver advertisements directly to individuals who have previously visited your website. This approach allows for more personalized and targeted advertising efforts, enhancing the likelihood of converting leads into customers by reengaging them with relevant content based on their past interactions.

#### 3.6. Native Advertising:

Native advertising commonly refers to promoted social media posts on platforms such as Twitter, Facebook, LinkedIn, and Instagram. Additionally, it includes pay-per-click (PPC) ads like Google search ads. These advertisements are seamlessly integrated into the user experience of the platform where they appear, blending in with organic content while still being clearly marked as sponsored. This approach leverages the context and format of the platform to enhance engagement and effectiveness, offering a non-intrusive way to reach targeted audiences with relevant messages.

#### 4. Digital Marketing Channels:

#### 4.1 Digital Marketing and B2B Businesses:

Digital marketing plays a crucial role in the B2B (business-to-business) sector, enabling companies to connect with other businesses and decision-makers through various online channels. If your company operates in the B2B space, your digital marketing efforts likely to focus on online lead generation. The goal is to attract qualified leads through strategies such as search engine optimization (SEO), content marketing, email campaigns, and social media engagement. These efforts aim to nurture relationships and guide prospects through the sales funnel, ultimately connecting them with a salesperson directly. By leveraging digital platforms effectively, B2B businesses can enhance their visibility, generate leads, and drive growth in a targeted and measurable manner.

#### 4.2 Digital Marketing and B2C Businesses:

in B2C scenarios, the emphasis of digital marketing efforts often lies in attracting potential customers to the company's website or online store. The objective is to convert these visitors into customers without the necessity of direct salesperson interaction. Strategies such as targeted advertising, social media marketing, influencer collaborations, and personalized email campaigns are utilized to engage consumers, enhance brand awareness, and encourage purchase decisions directly online.

#### **4.3. Target Content Process:**

The marketing content is created based on two elements, the first is the characteristics of the person who will be consuming it, the second is how close the individual is to making a purchase.

#### 4.3.1. Awareness Stage:

#### **4.3.1.1. Definition:**

The "Awareness Stage" in the target marketing process refers to the initial phase where businesses or marketers aim to create awareness about their products, services, or brand among their target audience. This stage is crucial because it lays the foundation for generating interest and engagement that can eventually lead to conversions and sales. Here's an overview of what happens during the Awareness Stage:

#### 4.3.1.2. Main Activities:

#### -Identifying the Target Audience:

At this stage, marketers define and identify their target audience, the specific groups of people who are most likely to be interested in their offerings. This involves researching demographics, behaviors, interests, and needs of potential customers.

#### -Understanding Customer Needs and Pain Points:

Marketers delve into understanding what challenges or needs their target audience faces that their products or services can address. This understanding helps in crafting messages that resonate with potential customers.

#### -Creating Awareness:

Once the target audience is defined and their needs understood, the next step is to create awareness about the brand, product, or service. This involves using various marketing channels and strategies such as content marketing, social media campaigns, advertising (both digital and traditional), public relations efforts, and SEO tactics.

#### -Educating the Audience:

Alongside creating awareness, the awareness stage also includes educating the audience about the benefits and solutions offered by the product or service. This could involve sharing informative content, demonstrating product features, explaining how the offering solves a problem, or showcasing customer testimonials and case studies.

#### -Building Brand Recognition:

A key goal of the awareness stage is to build recognition for the brand among the target audience. This is achieved by consistently presenting the brand's message and visual identity across all marketing channels.

#### -Measuring Awareness Metrics:

Throughout the awareness stage, marketers monitor and measure key metrics such as website traffic, social media engagement, reach and impressions of advertising campaigns, brand

mentions, and media coverage. These metrics provide insights into how successful the efforts are in creating awareness and visibility among the target audience.

#### 4.3.1.3. Content Format:

- **-Content Marketing:** Blog posts, articles, and informative content on topics relevant to the target audience.
- **-Social Media Posts:** Engaging posts on platforms like Facebook, Instagram, and LinkedIn to introduce the brand and spark interest.
- **-SEO-Optimized Content:** Website content and blog posts optimized with relevant keywords to attract organic traffic from search engines.
- **-Infographics:** Visual representations of data or information related to industry trends or statistics.
- **-Explainer Videos:** Short videos that explain the brand's products, services, or industry insights in an engaging way.
- **-E-books and Guides:** Comprehensive resources that provide in-depth information on specific topics related to the brand's offerings.

#### 4.3.2. Consideration Stage:

#### **4.3.2.1. Definition:**

The Consideration Stage is the phase in the target marketing process where potential customers have become aware of the brand and are actively evaluating whether the products or services offered can meet their needs or solve their problems.

#### 4.3.2.2. Main Activities:

- **-Research and Comparison:** At this stage, potential customers engage in thorough research to evaluate different options available to them. They compare features, benefits, pricing, and reviews of products or services from various brands.
- -Content and Informational Resources: Marketers provide detailed and informative content to help potential customers make informed decisions. This could include product demonstrations, case studies, whitepapers, comparison guides, testimonials, and reviews.
- -**Personalization:** Marketers may personalize content and communications based on the specific interests and behaviors of potential customers identified through previous interactions and data analytics.

- **-Building Trust:** Building trust is crucial during the consideration stage. Marketers focus on demonstrating expertise, credibility, and reliability through content, customer reviews, and social proof.
- **-Engagement and Interaction:** Marketers encourage engagement with potential customers through interactive content such as quizzes, surveys, webinars, and live demonstrations. This helps in further understanding customer preferences and needs.
- -Addressing Objections: Marketers anticipate and address potential objections or concerns that potential customers may have about the product or service. This could involve addressing common misconceptions, providing transparent information about pricing and policies, and offering solutions to common pain points.
- **-Lead Nurturing:** The consideration stage also involves lead nurturing strategies to maintain ongoing communication with potential customers. This may include automated email workflows, personalized follow-ups, and targeted remarketing campaigns to stay top-of-mind.
- -Measurement and Optimization: Marketers continually monitor and measure metrics such as engagement rates, conversion rates, time spent on website pages, and interactions with content during the consideration stage. This data helps optimize strategies and refine messaging to better resonate with potential customers.

#### 4.3.2.3. Content Format:

- **-Webinars:** Interactive online seminars that provide educational content and demonstrate the brand's expertise.
- **-Case Studies:** Detailed stories or reports showcasing how the brand's products or services have solved specific problems for customers.
- **-Comparison Guides:** Content that compares the brand's offerings with competitors, highlighting unique features and benefits.
- **-Interactive Tools:** Calculators, quizzes, or assessments that engage potential customers and provide personalized insights.
- **-Demo Videos:** Videos that showcase the features and benefits of the brand's products or services through demonstrations.
- **-Whitepapers:** Research-based documents that provide in-depth analysis and insights into industry trends or solutions.

#### 4.3.3. Consideration Stage:

#### **4.3.3.1. Definition:**

the consideration stage is where potential customers move from considering options to making a final purchase decision. Marketers focus on providing the necessary information, incentives, and support to facilitate a smooth conversion process.

#### 4.3.3.2. Main Activities:

- -Comparison of Offers: Potential customers compare the features, pricing, and value propositions of products or services from different brands to determine which best meets their needs.
- -Seeking Validation: Customers seek validation through reviews, testimonials, and endorsements from other customers or trusted sources to confirm their decision.
- **-Trial or Demo:** Some customers may request a trial, demo, or sample of the product or service to experience it firsthand before making a final commitment.
- **-Deal Closure:** Marketers focus on closing the deal by offering incentives, discounts, or personalized offers to motivate potential customers to make a purchase.
- -Clear Call-to-Action (CTA): Marketers use clear and compelling CTAs to guide potential customers towards completing the purchase, ensuring a smooth conversion process.
- **-Support and Assurance:** Providing excellent customer support and assurance post-purchase reinforces the customer's decision and contributes to their overall satisfaction.
- **-Feedback Collection:** Gathering feedback and reviews from customers post-purchase helps marketers understand customer satisfaction levels and areas for improvement.
- -Measurement and Optimization: Marketers measure conversion rates, customer satisfaction, and retention metrics to evaluate the effectiveness of their strategies and make adjustments for future marketing efforts.

#### 4.3.3.3. Content Format:

- -Customer Testimonials: Video or written testimonials from satisfied customers sharing their experiences with the brand.
- **-Product Demonstrations:** Live or recorded demonstrations showing how the product works and its benefits.
- **-Free Trials or Samples:** Offering potential customers a chance to try the product or service before committing to a purchase.
- **-Limited-Time Offers:** Discounts, promotions, or special offers to incentivize immediate purchase decisions.
- -Clear Call-to-Action (CTA): Prominent buttons or links that guide potential customers to make a purchase or contact the sales team.
- **-FAQs and Support Documentation:** Resources that address common questions and provide support post-purchase.

#### 5. Implementing Digital Marketing Strategy:

#### **5.1. Definition:**

A marketing strategy is a comprehensive plan or roadmap that outlines how an organization will achieve its marketing objectives and goals. It involves identifying target audiences, understanding their needs and behaviors, and determining the most effective ways to reach and engage them.

#### 5.2. Build Buyer Personas:

In crafting any marketing strategy, whether digital or traditional, understanding your target audience is paramount. Effective digital marketing strategies hinge on detailed buyer personas, making it essential to create these profiles as your initial step.

#### **5.2.1 Tools to Create and track Buyer Personas:**

- **-HubSpot Persona Tool:** HubSpot offers a free tool for creating buyer personas, which includes templates and guidance on how to develop detailed profiles based on demographics, behaviors, and goals.
- **-Buyer Persona Templates:** Many marketing platforms and websites offer downloadable templates for creating buyer personas. These templates often include sections to outline persona details such as demographics, challenges, goals, and preferred channels.
- -SurveyMonkey: SurveyMonkey allows you to create surveys that can be distributed to your target audience to gather insights and data that can be used to build accurate buyer personas.
- **-Google Analytics:** Google Analytics provides valuable demographic and interest data about your website visitors, which can help in refining buyer personas based on actual user behavior.
- **-CRM Systems:** Customer Relationship Management (CRM) systems like Salesforce, HubSpot CRM, or Zoho CRM allow you to track interactions and behaviors of leads and customers, providing insights for persona development.
- -Social Media Insights: Platforms such as Facebook, Twitter, and LinkedIn provide analytics and audience insights that can be used to understand the demographics and interests of your social media followers.
- -Interviews and Focus Groups: Conducting interviews and focus groups with existing customers or target audience members can provide qualitative data and deeper insights into their motivations and preferences.
- **-Persona Development Workshops:** Facilitated workshops involving key stakeholders from marketing, sales, and customer service teams can be effective in collaboratively creating and refining buyer personas based on collective knowledge and insights.

#### **5.3. Identifying Goals:**

Marketing goals are specific objectives that a business sets to achieve through its marketing activities. These goals are aligned with the overall strategic objectives of the organization and are designed to drive growth, increase brand awareness, generate leads, boost sales, and enhance customer loyalty. Effective marketing goals are SMART:

- **-Specific:** Clearly defined and focused on a particular aspect of marketing (e.g., increasing website traffic, improving conversion rates).
- **-Measurable:** Quantifiable so progress can be tracked and success can be measured using specific metrics or KPIs.
- **-Achievable:** Realistic and attainable within the resources and capabilities available to the business.
- **-Relevant:** Directly related to the broader business objectives and strategic priorities.
- **-Time-bound:** Associated with a specific timeframe or deadline to create a sense of urgency and accountability.

Examples of marketing goals include increasing social media engagement by 20% in six months, generating 500 new leads per quarter through content marketing efforts, or improving website conversion rates by 15% by the end of the year. These goals guide marketing strategies and tactics, helping businesses focus their efforts and resources effectively to drive tangible business outcomes.

#### 1.3.2. Tools to Set Effective Marketing Goals:

- -Marketing Automation Platforms: Tools like HubSpot, Marketo, or Pardot offer features for setting and tracking marketing goals. They allow businesses to automate campaigns, segment audiences, and measure performance against predefined goals.
- **-Project Management Tools:** Platforms such as Asana, Trello, or Monday.com help teams collaborate on goal-setting and track progress in real-time. They enable assigning tasks, setting deadlines, and monitoring milestones related to marketing campaigns.
- **-CRM Systems:** Customer Relationship Management systems like Salesforce, Zoho CRM, or HubSpot CRM provide insights into customer interactions and sales pipeline metrics. They help in setting goals related to lead generation, customer acquisition, and retention.
- -Social Media Analytics Tools: Platforms like Hootsuite, Buffer, or Sprout Social offer analytics features to track engagement, reach, and audience demographics across social media channels. They assist in setting goals for increasing brand awareness, improving engagement rates, and growing follower base.

#### **5.4.** Evaluating Existing Channels and assets:

When evaluating your current digital marketing channels and assets to decide what to integrate into your strategy, it's beneficial to start with a holistic view. This approach helps prevent feelings of overwhelm or confusion.

- **-Owned Media:** Media assets and channels that a brand or organization owns and controls. This includes websites, blogs, social media profiles, email newsletters, and mobile apps. Owned media allows brands to have full control over content, messaging, and user experience.
- **-Earned Media:** Media exposure or visibility gained through organic or word-of-mouth marketing efforts. It includes mentions, shares, reviews, and recommendations by customers, influencers, or media outlets. Earned media is often seen as credible and trustworthy since it comes from third-party sources.
- -Paid Media: Marketing efforts where a brand pays to leverage third-party channels or platforms to promote its content, products, or services. This includes paid advertisements on social media, search engines (like Google Ads), display ads, sponsored content, and influencer partnerships. Paid media provides immediate visibility and control over targeting and placement.

#### 5.5. Plan Campaigns:

Planning campaigns involves the process of strategizing and organizing marketing activities and initiatives to achieve specific objectives within a defined timeframe. It encompasses the development of targeted strategies, tactics, and content across various channels to effectively reach and engage the target audience. Effective campaign planning typically includes:

- -Message and Creative Development: Creating compelling and relevant content, visuals, and messaging that resonate with the target audience and convey key campaign themes.
- **-Channel Selection:** Choosing the most appropriate marketing channels and platforms (e.g., social media, email, search engines) to reach the target audience effectively.
- **-Budgeting and Resource Allocation:** Allocating resources, including budget, manpower, and tools, to execute the campaign activities and tactics.
- **-Timeline and Scheduling:** Establishing a timeline and schedule for campaign deployment, including key milestones, deadlines, and promotional periods.
- -Campaign Execution Plan: Outlining the specific actions, tasks, and responsibilities for each team member or department involved in executing the campaign.

# **6.The Impact of digital Marketing on The Local Footwear Industry:**

The impact of digital marketing on the local shoe industry in Algeria, particularly focusing on the Textile & Other Footwear segment, is significant due to the changing consumer behaviors and the rise of e-commerce. The shoe market in Algeria is vast, encompassing sneakers,

athletic footwear, leather footwear, and textile & other footwear categories. The transition towards online shopping has put considerable pressure on traditional brick-and-mortar retailers, highlighting the critical role of digital marketing in adapting to these changes.

#### **6.1. Key Points of Impact:**

#### **6.1.1. Shift Towards E-commerce:**

The upswing in e-commerce store concepts has led to a significant shift in customer purchase habits. Consumers are increasingly turning to online platforms for purchasing shoes, driven by convenience, a wider selection, and competitive prices. This shift necessitates a strong digital marketing strategy for shoe brands and retailers to compete effectively in the online space. [3]

#### **6.1.2.** Market Segmentation:

The footwear market in Algeria is segmented into various types, including sneakers, athletic footwear, leather footwear, and textile and other footwear. Understanding the preferences and buying behaviors of consumers within these segments is crucial for tailoring digital marketing efforts to reach the right audience effectively. [3]

#### **6.1.3. Sustainable Footwear Share:**

There's an increasing demand for sustainable footwear options. Brands that incorporate sustainability into their product lines and communicate this effectively through digital marketing can appeal to environmentally conscious consumers, potentially gaining a competitive edge. [4]

#### **6.1.4. Sales Channels:**

The choice between online and offline sales channels is pivotal for shoe retailers in Algeria. Digital marketing strategies should focus on optimizing the online shopping experience, including SEO, social media marketing, email marketing, and targeted online ads, to drive traffic and conversions on e-commerce platforms. [3,4]

#### 6.2. Conclusion

The local shoe industry in Algeria is undergoing a digital transformation, with digital marketing playing a central role in navigating the challenges and seizing opportunities presented by the shift towards online shopping. By adopting effective digital marketing strategies, shoe brands and retailers can enhance their online presence, engage with consumers more effectively, and ultimately drive growth in the competitive Algerian market.

# 7.Business Model Canvas for wholesale logistics and Marketing Agency:

The Business Model Canvas (BMC) is a strategic tool used to visualize and develop the core aspects of a business. For a company involved in logistics, wholesale, and marketing, the BMC outlines the essential components that drive value and ensure operational efficiency. This canvas helps in understanding and optimizing the business model by focusing on key areas such as partners, activities, resources, value propositions, customer relationships, channels, customer segments, cost structure, and revenue streams.

By using the BMC, the company can align its strategies, streamline operations, and better serve its customers while maintaining a competitive edge in the market.

#### 7.1. Key Partners:

- -Suppliers and manufacturers.
- -Transportation companies.

#### 7.2. Key Activities:

- -Inventory management and warehousing.
- -Order fulfillment and distribution.
- -Transportation and logistics management.
- -Sales and marketing campaigns.

#### 7.3. Key Resources

- -Physical assets such as warehouse equipment, laptops
- -Human resources (staff for logistics, sales, marketing, IT)
- -Financial capital

#### 7.4. Value Propositions

- -Efficient and reliable logistics services.
- -Real-time tracking and transparency in logistics.
- -Customized marketing solutions for clients
- -Excellent customer service

#### 7.5. Customer Relationships

- -Dedicated account managers for key clients
- -Regular updates and communication
- -Feedback mechanisms to improve services
- -Personalized marketing approaches.

#### 7.6. Channels:

- -Online platform in our case a website.
- -Marketing and advertising digital campaigns
- -Social media and content marketing

#### 7.7. Customer Segments

-Wholesale businesses.

#### 7.8. Cost Structure

#### 7.8.1. Transportation and logistics expenses:

-Third-party logistics (3PL) fees

#### 7.8.2. Warehousing and storage costs:

- -Rent or lease of warehouse space
- -Utilities (electricity, water, etc.)
- -Warehouse staff salaries
- -Security and insurance for warehouse

#### 7.8.3. Salaries and wages for employees:

- -Staff for logistics and operations
- -Marketing team
- -Administrative and management personnel

#### 7.8.4. Marketing and advertising expenses:

-Digital marketing (SEO, PPC, social media ads)

-Traditional advertising (TV, radio, print)

#### 7.8.5. Technology and Software Maintenance:

- Enterprise Resource Planning (ERP) system.
- -Website and e-commerce platform maintenance.
- -Cybersecurity and data protection.

#### 9. Revenue Streams

- -Service fees for logistics and transportation
- -Commission from marketing campaigns

### Conclusion:

The local shoe industry in Algeria is undergoing a digital transformation, with digital marketing playing a central role in navigating the challenges and seizing opportunities presented by the shift towards online shopping. By adopting effective digital marketing strategies, shoe brands and retailers can enhance their online presence, engage with consumers more effectively, and ultimately drive growth in the competitive Algerian market.

Additionally, utilizing a Business Model Canvas (BMC) helps companies in the logistics, wholesale, and marketing sectors to strategically visualize and develop their core business aspects. This approach allows businesses to align their strategies, streamline operations, and better serve their customers. By focusing on key areas such as partners, activities, resources, value propositions, customer relationships, channels, customer segments, cost structure, and revenue streams, companies can enhance their efficiency and maintain a competitive edge in the market. Integrating both digital marketing and a comprehensive business model ensures sustained growth and success in the evolving Algerian shoe industry.

# Chapter 2

Web Site Development.

### Chapter 2:

## Web Site Development.

#### **Introduction:**

In the digital age, establishing a strong online presence is crucial for businesses across all industries, including logistics and transportation. The development of a comprehensive website is not only a strategic move to market the company's services but also a vital step towards enhancing credibility and building trust with clients and the broader community.

A well-designed website serves as a central platform where the logistics and marketing agency can showcase its business field, ethical standards, achievements, and overall competence. By providing detailed information about the company's services, capabilities, and success stories, the website becomes a powerful tool for communicating the value proposition to potential clients.

Moreover, a professional and user-friendly website can significantly improve the company's image and reputation. It allows the company to present itself as a reliable and forward-thinking player in the logistics industry. This is particularly important in a field where trust and reliability are paramount, as clients need to feel confident in the company's ability to handle their transportation needs efficiently and securely.

The website also plays a crucial role in digital marketing efforts, acting as the cornerstone of the company's online strategy. It supports various marketing activities, from search engine optimization (SEO) and content marketing to social media engagement and email campaigns. By integrating these elements, the website helps attract and retain clients, driving business growth and enhancing market presence.

In summary, developing a website for the logistics and marketing agency is an essential step in marketing its business in the digital world. It not only helps in identifying and communicating the company's business field, ethics, achievements, and competence but also plays a pivotal role in earning the trust and admiration of society and potential clients. This chapter will delve into the detailed process of planning, designing, and developing the website, highlighting the strategies and methodologies employed to create an effective and impactful online presence.

#### 1. The importance of the web site in a company:

In today's digital age, a website is a fundamental component of any successful business strategy. It serves as the digital face of the company, offering numerous benefits that extend far beyond mere online presence. For a logistics and marketing agency, a well-designed website is essential for attracting clients, showcasing services, and building a strong brand reputation.

#### 1..1 Professional Online Presence:

A website provides a professional online presence, which is essential for establishing credibility and trust with potential clients. It allows businesses to present their services, values, and achievements in a controlled and structured manner. A well-crafted website reflects the professionalism and reliability of the company, making it more likely to attract and retain clients.

#### 1.2. Information Hub:

A website acts as an information hub where current and potential clients can learn about the company's services, history, and mission. For a logistics and marketing agency, it can include detailed descriptions of the services offered, case studies, client testimonials, and industry news. This comprehensive information helps clients make informed decisions and understand the value the company provides.

#### 1.3. Marketing and Branding:

A website is a powerful marketing tool that supports various digital marketing strategies, including SEO, content marketing, and social media integration. It helps in building and enhancing the company's brand by providing a platform to share the brand's story, values, and unique selling points. Consistent branding across the website reinforces brand identity and helps in creating a lasting impression on visitors.

#### 1.4. Customer Engagement and Interaction:

A website facilitates direct interaction with customers through features like contact forms, live chat, and social media links. These features enable clients to reach out with inquiries, provide feedback, or request services easily. Enhanced customer engagement leads to better customer

satisfaction and loyalty, as clients appreciate the accessibility and responsiveness of the business.

A website makes the company accessible to clients 24/7, providing information and services at their convenience. This is particularly beneficial for a logistics and marketing agency, as clients may need to access service details, make bookings, or track shipments outside of regular business hours. The convenience of online access can significantly improve client satisfaction and streamline business operations.

- **-Competitive Advantage:** In a competitive market, a website can provide a significant advantage by differentiating the company from its competitors. A professionally designed, user-friendly website with valuable content can attract more visitors and convert them into clients. Features like online booking, customer portals, and detailed service information can enhance the client experience and position the company as a leader in the industry.
- **-Cost-Effective Marketing:** Compared to traditional marketing methods, maintaining a website is a cost-effective way to reach a broad audience. It allows for various digital marketing tactics, such as SEO, which increases visibility in search engines, and content marketing, which attracts and engages visitors. These strategies can drive targeted traffic to the website, generating leads and fostering business growth.
- **-Data Collection and Analysis:** A website provides valuable data on visitor behavior, preferences, and demographics through analytics tools. This data can be analyzed to gain insights into what clients are looking for, how they interact with the website, and which marketing strategies are most effective. These insights help in making data-driven decisions to improve the website and marketing efforts continually.
- -Showcasing Achievements and Competence: A website offers a platform to showcase the company's achievements, case studies, and client testimonials. This not only builds credibility but also demonstrates the company's competence and experience in the logistics and marketing field. Highlighting successful projects and satisfied clients can significantly enhance the company's reputation and attract new business.
- -Adaptability and Innovation: A website allows businesses to quickly adapt to changes and innovations in the market. It can be updated with new content, features, and technologies to meet evolving client needs and industry trends. This adaptability ensures that the company remains relevant and competitive in a dynamic business environment.

#### 2.Web Design:

Web design is a crucial aspect of developing an effective website for a logistics and marketing agency. It encompasses various elements that work together to create a visually appealing, user-friendly, and functional online presence. This section delves into the key components of web design, including User Interface (UI), User Experience (UX), and Website Section Content Creation.

#### 2.3. Web Site section Content Creation:

Content is a critical component of web design, providing the information and resources users need to understand the company's services and capabilities. Effective content creation involves crafting clear, engaging, and informative text, images, and multimedia elements.

- **-Homepage**: The homepage serves as the primary entry point for visitors. It is designed to provide an overview of the company's services, mission, and key highlights, along with a compelling call-to-action.
- **-About Us**: This section provides detailed information about the company's history, mission, values, and team. It helps build credibility and trust with potential clients.
- -Services: Each service offered by the company is described in detail, highlighting its benefits and unique selling points. This section includes subpages for different service categories, allowing users to easily find the information they need.
- **-Products/Portfolio**: For businesses that offer products or have a portfolio, a dedicated section showcases these items with detailed descriptions, images, and other relevant information. This helps potential clients make informed decisions.
- -Blog/News: The blog or news section features articles, case studies, and industry news, providing valuable information to visitors and supporting SEO efforts. Regularly updated content helps attract and retain visitors.
- **-Contact Us**: This section includes a contact form, phone numbers, email addresses, and a map of the company's location. It provides multiple ways for potential clients to get in touch with the company.
- **-Testimonials and Case Studies**: Client testimonials and case studies are included to showcase the company's successes and build trust with potential clients. These sections highlight real-world examples of how the company has helped its clients achieve their goals.
- **-FAQs**: A Frequently Asked Questions (FAQs) section addresses common questions and concerns, providing quick and easy answers for visitors. This can reduce the need for direct customer support and improve the overall user experience.
- **-Resources/Downloads**: Offering resources such as whitepapers, e-books, and brochures can provide additional value to visitors. This section can help position the company as an authority in its field and generate leads through content offers.

**Careers**: For businesses looking to attract new talent, a careers section provides information on job openings, company culture, and the application process.

#### 2.1. User Interface (UI):

The User Interface (UI) design focuses on the visual aspects of the website, including the layout, color schemes, typography, and interactive elements. The goal is to create an aesthetically pleasing and intuitive interface that enhances user engagement and satisfaction.

- **-Layout:** The website layout was designed to be clean and organized, ensuring easy navigation and access to information. Key sections were strategically placed to guide users through the site effortlessly.
- **-Color Schemes:** The color scheme was selected to reflect the company's brand identity, using colors that convey professionalism, trust, and reliability. Consistent use of colors across the site helps in creating a cohesive visual experience.
- **-Typography:** Fonts were chosen for readability and style. A hierarchy of font sizes and styles was established to highlight important information and improve overall readability.
- **-Interactive Elements:** Buttons, forms, and other interactive elements were designed to be intuitive and responsive. These elements were tested to ensure they provide a smooth and engaging user experience.

#### 2.2. User Experience (UX):

User Experience (UX) design focuses on enhancing the overall experience of users as they interact with the website. This involves understanding user needs, creating intuitive navigation, and ensuring the website is accessible and easy to use.

- **-User Research**: Surveys, interviews, and user testing are conducted to understand user needs and preferences. This research informs design decisions, ensuring the website meets user expectations.
- -Navigation: A clear and intuitive navigation structure is developed to help users find information quickly and easily. This includes a well-organized menu, breadcrumbs, and internal links to related content.
- **-Accessibility**: The website is designed to be accessible to all users, including those with disabilities. This involves adhering to web accessibility standards, such as providing alternative text for images and ensuring sufficient contrast for text readability.

**Usability Testing**: Usability tests are conducted to identify any issues with the user experience. Feedback from these tests is used to make improvements and ensure the website is user-friendly.

#### 2.3. Technologies and software's for web design:

**-Figma:** Figma is a web-based design tool known for its collaboration features. It allows multiple designers to work on a project simultaneously in real-time.

- **-Adobe XD:** Adobe XD is a vector-based tool for designing and prototyping user experiences for web and mobile apps.
- **-Adobe Photoshop:** Adobe Photoshop is a powerful raster graphics editor used for creating and editing images and designs.
- **-Adobe Illustrator:** Adobe Illustrator is a vector graphics editor used for creating scalable graphics and illustrations.

#### 3. Web Development:

#### 3.1. Definition:

Web development involves the creation and maintenance of websites and web applications, encompassing a wide range of tasks from designing user interfaces to writing server-side logic. The field is constantly evolving, driven by advancements in technology and changes in user expectations. Effective web development requires a combination of various technologies and tools that work together to create seamless, functional, and visually appealing online experiences. This section provides an overview of essential web development technologies, including foundational languages and modern frameworks, highlighting their roles and applications in the web development process.

#### 3.2. Content Management System:

#### 3.2.1. Definition:

A Content Management System (CMS) is a software application that allows users to create, manage, and modify content on a website without the need for specialized technical knowledge. CMS platforms provide a user-friendly interface and a range of tools to streamline the web development process, making it accessible for non-developers to maintain and update websites efficiently.

#### 3.2.2. Most Popular CMS Platforms:

#### -WordPress:

WordPress is the most widely used CMS, powering over 40% of all websites on the internet. Known for its simplicity and flexibility, WordPress offers thousands of plugins and themes, allowing users to customize their websites extensively. It is suitable for a wide range of websites, from blogs and portfolios to e-commerce stores and news portals.



Figure 1 Wordpress logo

#### -Joomla:

-Joomla is a robust CMS that balances ease of use with extensive customization options. It supports various types of content and offers a flexible system of modules and templates. Joomla is ideal for creating complex websites like community portals, e-commerce sites, and social networks.



Figure 2- Joomla logo

#### -Drupal:

-Drupal is a highly customizable and scalable CMS, designed for developers who need to build complex websites with specific functionality. It offers a powerful framework for managing large amounts of content and users. Drupal is commonly used for enterprise-level applications, government websites, and educational institutions.



Figure 3- Drupal logo

#### 3.2.3. Advantages of Using CMS Platforms:

- **-Ease of Use**: CMS platforms provide intuitive interfaces that make content management accessible to users without technical skills.
- **-Quick Deployment**: Pre-built templates and themes enable rapid website development and deployment.
- **-Extensibility**: A vast array of plugins and modules add functionality without requiring extensive coding.
- **-Community Support**: Large user communities offer support, resources, and regular updates, enhancing the CMS ecosystem.

#### 3.2.3 Use Cases for CMS:

CMS platforms are ideal for websites that require regular content updates, such as blogs, news sites, e-commerce stores, and community portals. They are also suitable for small to medium-sized businesses looking to establish an online presence without investing heavily in custom development.

#### 3.3. Frontend development:

#### 3.3.1. Introduction:

Frontend development focuses on the client-side of web applications, which is what users interact with directly. It involves creating the visual elements of a website and ensuring they are responsive and user-friendly. The goal of frontend development is to provide a seamless and engaging user experience.

#### 3.3.2. Core Technologies:

- **-HTML** (**HyperText Markup Language**): is the foundational markup language used to structure content on the web. It defines the structure of web pages using a series of elements or tags, such as headings, paragraphs, links, images, and forms. HTML5, the latest version, introduces new semantic elements and attributes that enhance the accessibility and multimedia capabilities of web pages. HTML provides the basic building blocks for web content, ensuring that text, images, and other media are properly formatted and displayed by web browsers.
- -CSS (Cascading Style Sheets): CSS is a stylesheet language used to control the presentation of web pages. It allows developers to specify the layout, colors, fonts, and other visual aspects of HTML elements. CSS3, the latest iteration, includes advanced features such as animations, transitions, and flexible box layouts (Flexbox), enabling developers to create responsive designs that adapt to various devices and screen sizes. By separating content from presentation, CSS helps maintain clean and manageable code, making it easier to update and maintain web designs.
- **-JavaScript:** JavaScript is a high-level, interpreted programming language that enables dynamic and interactive features on web pages. It is essential for client-side scripting, allowing developers to create responsive user interfaces, validate form data, and manipulate HTML and CSS in real-time. JavaScript's versatility is further enhanced by numerous frameworks and libraries, such as React, Angular, and Vue.js, which simplify the development of complex web applications. JavaScript plays a crucial role in enhancing user experiences by adding interactivity and functionality to websites.

#### 3.3.3. Frontend Frameworks and libraries:

**-Tailwind CSS:** Tailwind **CSS** is a utility-first CSS framework that provides a highly customizable and low-level way to build modern web designs. Instead of pre-defined components, Tailwind offers a vast array of utility classes that can be combined to create custom designs directly in HTML. This approach promotes rapid prototyping and development by allowing developers to style elements without writing traditional CSS. Tailwind's configuration options and design system support help maintain consistency and flexibility in web projects.



Figure 4- Tailwindcss logo

**-Flowbite:** Flowbite is a UI component library built on top of Tailwind CSS, providing a collection of pre-designed components such as buttons, modals, navigation bars, and forms. These components are built with utility classes from Tailwind CSS, ensuring they are highly customizable and easy to integrate into existing projects. Flowbite enhances productivity by offering ready-to-use components that adhere to modern design principles, enabling developers to quickly build user interfaces without having to start from scratch.



Figure 5-Flowbite logo

**-React**: React is a popular JavaScript library developed by Facebook for building user interfaces, particularly single-page applications. It allows developers to create reusable UI components and manage the state of complex applications efficiently.



Figure 6- React logo

**-Vue.js:** Vue.js is a progressive JavaScript framework for building user interfaces and single-page applications. It offers a flexible and incremental approach to development, making it easy to integrate with other projects and libraries.

-Angular: Angular is a comprehensive JavaScript framework maintained by Google for developing dynamic web applications. It provides a robust set of tools for building single-page applications, including data binding, dependency injection, and a modular architecture.

#### 3.4. Backend Development:

#### 3.4.1. Introduction

Backend development involves creating the server-side logic and databases that power web applications. It focuses on ensuring that the frontend elements of a website can interact with the server, process data, and deliver dynamic content to users. The backend is responsible for managing application data, security, and performance.

#### 3.4.2 Core Technologies:

#### 3.4.2.1. Server-side Languages:

- **-Python**: Known for its simplicity and readability, Python is used in backend development through frameworks like Django and Flask. It offers powerful libraries for web development and data processing.
- **-PHP**: A widely-used server-side scripting language designed for web development. PHP is embedded into HTML and is particularly effective for creating dynamic websites and web applications.
- **-Ruby**: A dynamic, object-oriented language used in web development through the Ruby on Rails framework. It emphasizes convention over configuration, enabling rapid development.

#### **3.4.2.2.** Databases

- **-MySQL**: An open-source relational database management system (RDBMS) that uses structured query language (SQL). It is known for its reliability and performance.
- **-PostgreSQL**: An advanced, open-source RDBMS that supports both SQL and JSON querying. It is known for its robustness, scalability, and standards compliance.
- **-MongoDB**: A NoSQL database known for its flexibility and scalability. It stores data in JSON-like documents, making it suitable for handling large volumes of unstructured data.

#### 3.4.2.2 Backend Frameworks:

**-Django:** Django is a high-level Python web framework that promotes rapid development and clean, pragmatic design. It includes built-in features for handling databases, user authentication, and template rendering, following the "batteries-included" philosophy.



Figure 7- Django logo

**-Laravel:** Laravel is a PHP web application framework with an expressive and elegant syntax. It provides a robust set of tools and features for web application development, including routing, authentication, and caching. Laravel follows the MVC (Model-View-Controller) architectural pattern and emphasizes convention over configuration. It also includes a built-in ORM (Eloquent) and a powerful templating engine (Blade), making it easier to manage database interactions and render views.



Figure 8 Laravel logo

**-Ruby on Rails:** Ruby on Rails (Rails) is a server-side web application framework written in Ruby. It follows the MVC (Model-View-Controller) architectural pattern and emphasizes convention over configuration, enabling developers to write less code while accomplishing more.



Figure 9- Rails logo

**-Express.js** (**Node.js**): Express.js is a minimal and flexible Node.js web application framework that provides a robust set of features for building web and mobile applications. It simplifies the development of server-side logic and HTTP handling, making it easier to build APIs and web servers.



Figure 10- Express logo

#### 3.4. Conclusion:

In this chapter, we covered the key aspects of web development: Content Management Systems (CMS), frontend development, and backend development. **CMS** platforms like WordPress, Joomla, and Drupal simplify website creation and management for non-developers with easy-to-use interfaces and extensive customization options. **Frontend Development** uses HTML, CSS, and JavaScript, along with frameworks like React, Angular, and Vue.js, and design tools such as Figma, Adobe XD, and Sketch to create responsive and engaging user interfaces. **Backend Development** involves server-side logic, databases, and security, using languages like Python, PHP, and Ruby, supported by frameworks such as Django, Ruby on Rails, Express.js, and Laravel to build robust and scalable web applications. Mastering these areas enables developers to create comprehensive, secure, and user-friendly web applications, with staying updated on the latest tools and best practices being crucial for delivering high-quality web solutions.

# Chapter 3

Application Case.

# Chapter 3:

# Application Case.

#### **Introduction:**

In today's competitive business landscape, effective online presence is crucial for companies involved in logistics and marketing, particularly those specializing in cross-docking services for retail stores. Cross-docking is a logistics strategy that minimizes storage time and handling costs by directly transferring goods from suppliers to customers or retail locations. A well-designed website serves as a powerful tool for such companies, not only in showcasing their services and operational capabilities but also in enhancing credibility, fostering customer relationships, and streamlining communication with suppliers and partners.

The primary objective of developing a website for a logistics and marketing company specializing in cross-docking is to create a digital platform that effectively communicates the company's value proposition to potential clients and stakeholders. By leveraging web development technologies and best practices, the website will serve as a central hub for disseminating information about the company's services, illustrating its expertise in efficient supply chain management, and highlighting its commitment to reliability and customer satisfaction.

This chapter explores a comprehensive approach to designing and developing a website tailored to the needs of a logistics and marketing company engaged in cross-docking. It encompasses strategic planning, meticulous design, robust development, and effective deployment strategies aimed at maximizing the website's impact and utility. By following this structured approach, the company aims to not only enhance its online visibility but also to strengthen its market position, attract new business opportunities, and drive growth in the competitive logistics sector.

#### 1. Sections Used:

In the development of the company's website, several key sections were strategically employed to optimize user experience and effectively communicate services and offerings. Each section serves a distinct purpose in guiding visitors through the website's content and functionalities, enhancing engagement and usability.

#### 1.1. Navbar:

-The navigation bar serves as a central hub for accessing different sections of the website. It typically includes links to essential pages such as Home, Services, About Us, Contact, and

possibly a Blog or News section. The navbar ensures easy navigation and accessibility across the site.

Figure 11- Navbar section

#### 1.2. Hero Section:

-Positioned prominently at the top of the homepage, the hero section features captivating imagery or videos along with concise, compelling text. It serves to immediately grab visitors' attention, convey the company's core message or unique value proposition, and encourage further exploration of the site.

# Streamline Logistics and Boost Product Marketing with SoleExpress

Ensure prompt and secure delivery of your products with our cutting-edge technology. We specialize in crafting tailored marketing strategies and campaigns to attract the right clients for your business.

Find More




Figure 12- Hero section

#### 1.2.1. Hero Section HTML and Tailwindcss Code:

Figure 13- Hero section HTML and Tailwind code

#### 1.3. Features Section:

-This section highlights key features or benefits of the company's services, presented in a visually appealing and informative manner. It may include icons, brief descriptions, and possibly statistics or testimonials to reinforce credibility and expertise.

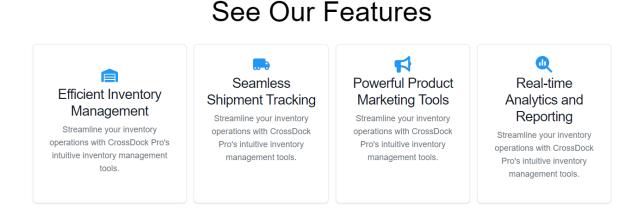


Figure 14- Features section

#### 1.4. Services:

-A dedicated section elaborating on the specific services offered by the company, such as cross-docking logistics, marketing strategies, supply chain management, and client solutions. Each service is detailed with relevant information to educate visitors and demonstrate the company's capabilities.

Unique Solutions

#### We Offer Unique Solution for your Business

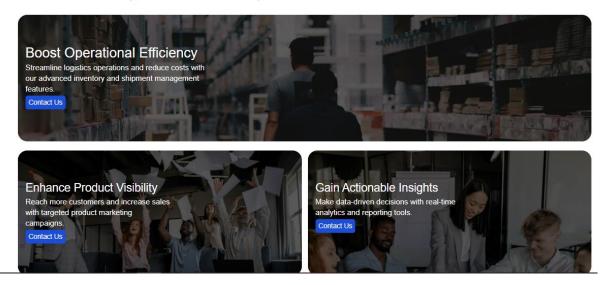


Figure 15- Services section

#### 1.4.1. Services Section HTML and Tailwindcss Code:

Figure 16- Services section code

#### 1.5. Supplier Products:

-This section showcases products offered by suppliers, emphasizing variety, quality, and availability. It may include product images, descriptions, pricing information, and links to detailed product pages or supplier profiles for further exploration.



**Discover Our Products** 

Figure 17- Product section

#### 1.6. Footer:

-Located at the bottom of each webpage, the footer includes essential links, contact information, social media icons, and possibly a newsletter signup form. It serves as a navigational aid and contact point for visitors, enhancing website usability and facilitating engagement.

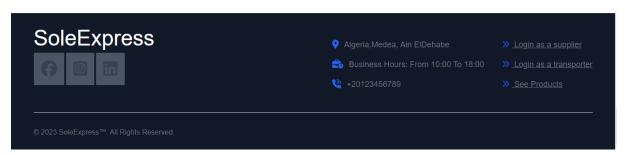


Figure 18- Footer section

### 1.7. Supplier Products:

#### 1.7.1 Product Model:

-in order to add a supplier product to the web site, the best way is by creating model in order to facilitate the operations:

```
class MarketingProduct(models.Model):
    name = models.CharField(max_length = 30)
    type = models.ForeignKey(ProductType, on_delete = models.CASCADE, related_name='marketing', null = True, blank=True
    colors = models.CharField(max_length = 30 , null = True, blank=True)
    quantity= models.CharField(max_length = 30 , null = True, blank=True)
    supplier= models.CharField(max_length = 30 , null = True, blank=True)
    image = models.ImageField( upload_to="images/", null=True, blank=True)

def __str__(self):
    return f"{self.name}"
```

Figure 19- Website products model

#### 1.7.1 Django Admin:

-Django Admin is the best option to add, delete and update products:

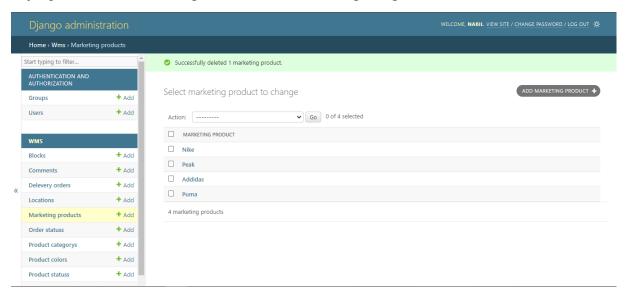
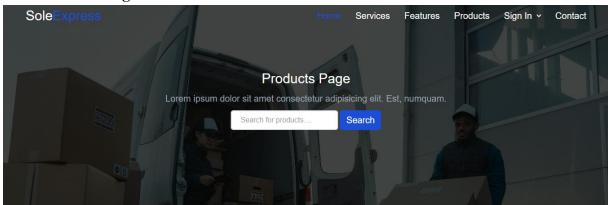


Figure 20- Django admin

#### 2.7.2 Products Page:



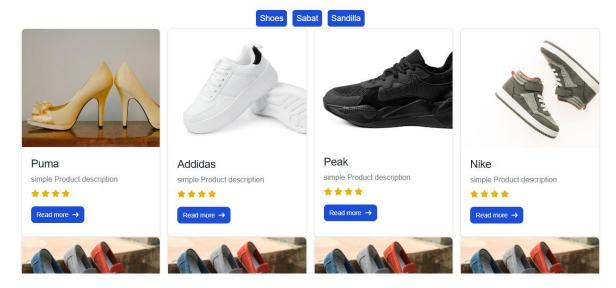


Figure 21- Products Page

### **Conclusion:**

In this chapter, we present the various sections of the website along with their corresponding code. We begin with the main page, which highlights the company's services and competencies and provides contact options, including social media links, email, and phone number. Next, we discuss the supplier products page and the product details page, which are designed to market our suppliers' products in the digital realm and attract clients.

### General Conclusion:

This project focused on developing a website for a company specializing in logistics and marketing, with the goal of enhancing its digital presence and operational efficiency. Throughout the chapters, we have explored various facets essential to this development.

In Chapter One, we delved into the fundamentals of digital marketing, providing insights into the digital marketing landscape in Algeria. We discussed how effective digital marketing strategies can significantly boost the local Algerian industry, leading to improved economic conditions and a better lifestyle for the community.

Chapter Two covered the web development technologies necessary for building a robust and functional website. We examined various tools and frameworks, emphasizing their roles in creating a seamless user experience and ensuring the website's performance and security.

Finally, in Chapter Three, we showcased the different sections of the website, detailing their design and functionality alongside the corresponding code. We started with the main page, highlighting the company's services and contact options, followed by pages dedicated to supplier products and product details, aimed at attracting clients and facilitating business growth.

In conclusion, the integration of digital marketing strategies with advanced web development technologies has the potential to transform the operations of a wholesale logistics and marketing company. By leveraging these tools, the company can enhance its market reach, streamline its logistics, and ultimately contribute to the growth of the local economy in Algeria. This project serves as a testament to the power of digital transformation in driving business success and economic development.

# Bibliography:

[1]: https://www.statista.com/outlook/dmo/digital-advertising/algeria

[2]: https://www.statista.com/outlook/dmo/digital-media/algeria

[3]: https://www.statista.com/outlook/cmo/footwear/algeria

[4]: <a href="https://www.statista.com/outlook/cmo/footwear/textile-other-footwear/algeria">https://www.statista.com/outlook/cmo/footwear/textile-other-footwear/algeria</a>

### **Summary:**

This project involved developing a website for a logistics and marketing company to enhance its digital presence and efficiency. Chapter One explored digital marketing fundamentals and the potential impact on Algeria's economy and lifestyle. Chapter Two delved into web development technologies essential for building a robust website. Chapter Three showcased the website's sections, including the main page, supplier products page, and product details page, alongside their corresponding code, illustrating how these elements can attract clients and facilitate business growth.

#### Résumé:

Ce projet visait à développer un site web pour une entreprise spécialisée dans la logistique et le marketing afin d'améliorer sa présence numérique et son efficacité opérationnelle. Le premier chapitre a exploré les fondamentaux du marketing numérique et son impact potentiel sur l'économie et le style de vie en Algérie. Le deuxième chapitre s'est penché sur les technologies de développement web essentielles à la création d'un site robuste. Le troisième chapitre a présenté les sections du site, y compris la page principale, la page des produits des

fournisseurs et la page de détails des produits, avec leur code correspondant, illustrant comment ces éléments peuvent attirer des clients et favoriser la croissance de l'entreprise.

#### ملخص:

شمل هذا المشروع تطوير موقع إلكتروني لشركة متخصصة في الخدمات اللوجستية والتسويق بهدف تعزيز وجودها الرقمي وكفاءتها التشغيلية. استكشفت الفصل الأول أساسيات التسويق الرقمي وتأثيره المحتمل على الاقتصاد وأسلوب الحياة في الجزائر. تناول الفصل الثاني تقنيات تطوير الويب الضرورية لبناء موقع قوي. عرض الفصل الثالث أقسام الموقع المختلفة، بما في ذلك الصفحة الرئيسية وصفحة منتجات الموردين وصفحة تفاصيل المنتجات، مع عرض الكود الخاص بها، موضحاً كيف يمكن لهذه العناصر جذب العملاء وتعزيز نمو الأعمال.